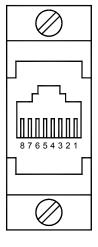
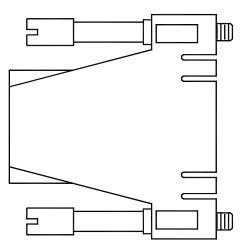
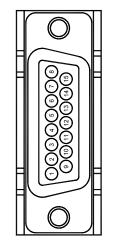


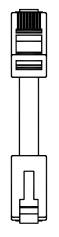
Communication Cable, G3 / Modular Controller / Data Station Plus to Siemens via CP525 Communication Card.

## # CBLSIE08 – 10' long









12345678	

RS485 PORT (FROM RLC UNIT)

Connections				
FROM RLC UNIT	Name	CONNECTER PINOUT		
		RJ45	DB15 MALE	
1	ТхВ	1	11	
2	TxA	2	4	
3	RxA	3	2	
4	RxB	4	9	
5	TxEN	5	-	
6	COMM	6	8	
7	ТхВ	7	-	
8	TxA	8	-	

The above table denotes the pin names of the RS485 port. When connecting, the pin name at the RS485 port is connected to the opposite of that pin name at the destination device.