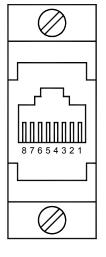
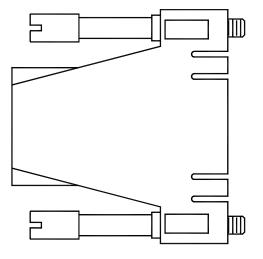
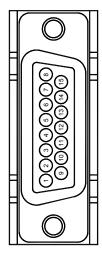


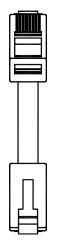
Communication Cable, G3 / Modular Controller / Data Station Plus to GE Fanuc 90 Series via SNP.

CBLGEF01 – 10' long



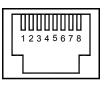






FROM RLC UNIT	Name	CONNECTER PINOUT	
		RJ45	DB15 MALE
1	ТхВ	1	11
2	TxA	2	10
3	RxA	3	12
4	RxB	4	13
5	TxEN	5	-
6	COMM	6	7
7	ТхВ	7	-
8	TxA	8	-
-	-	-	6, 15
-	-	-	8, 14

Connections



The above table denotes the pin names of the RS485 port. When connecting, the pin name at the RS485 port is connected to the opposite of that pin name at the destination device.

RS485 PORT (FROM RLC UNIT)