

CBLADK01 - CBLADK14

Information Sheet for G3 Kadet Cable Adaptors


These various CBLADK Adaptors were designed to adapt the DB-9 ports of the G3 Kadet units to the RJ format connector found on the standard G3. This allows the use of the existing CBL communications cables.

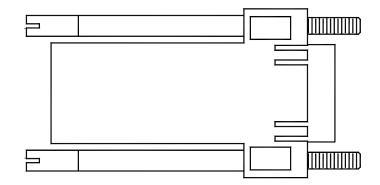
Crimson 2.0 Users

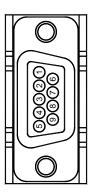
NOTE: Please check availability of the desired driver, as not all drivers are currently supported by the G3 Kadet. Simply run Crimson 2.0, and attempt to assign the specific driver to a comms port. If the driver is not yet supported, Crimson will provide a warning.

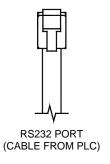


Cable Adaptor, First Generation Kadet Series Programming/RS232 Female # CBLADK01









Connections			
CABLE	Name	CONNE	CTER PINOUT
FROM PLC	IName	RJ12	DB9 FEMALE
1	•	1	-
2	Rx	2	8
3	COMM	3	5
4	•	4	-
5	Tx	5	7
6	-	6	-

- CBLPROG0
- CBLAB001
- CBLAB004
- CBLGEN01
- CBLGEN02
- CBLIDE02

- CBLIDE03
- CBLKOY00
- CBLKEY01
- CBLMAT01
- CBLMAT02
- CBLMDM00

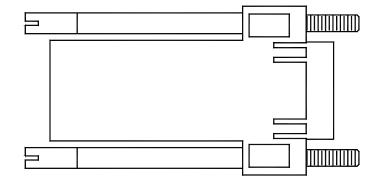
- CBLMDM01
- CBLMOD01
- CBLOMR01
- CBLPAR01
- CBLRLC01
- CBLRLC02

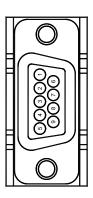
- CBLRLCS2
- CBLSIE05
- CBLYAS02

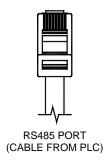


Cable Adaptor, First Generation Kadet Series/G304K2 RS485 Female (4 Wire Only) # CBLADK02










Connections			
CABLE	Name	CONNE	CTER PINOUT
FROM PLC	Ivallie	RJ45	DB9 FEMALE
1	TxB	1	4
2	TxA	2	3
3	RxA	3	1
4	RxB	4	2
5	•	5	-
6	COMM	6	5
7	-	7	-
8	-	8	-

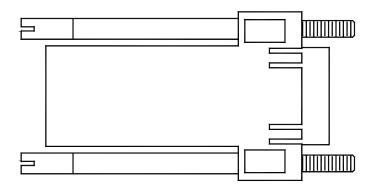
- CBLGEF01
- CBLGEN03
- CBLMIT01
- CBLMIT02

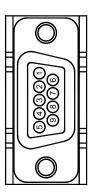
- CBLOMR03
- CBLSIE06
- CBLSIE07
- CBLSIE08

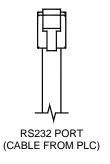


Cable Adaptor, G304K/G304K2 Kadet Series RS232 Female (No CTS/RTS) # CBLADK03










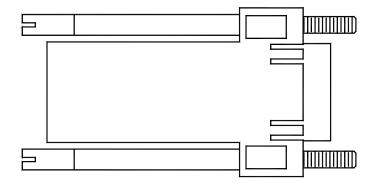
Connections			
CABLE	Name	CONNE	CTER PINOUT
FROM PLC	Ivallie	RJ12	DB9 FEMALE
1	•	1	-
2	Rx	2	9
3	COMM	3, 4	5
4	COMM	3, 4	5
5	Tx	5	6
6	-	6	-

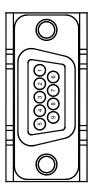
- CBLAB001
- CBLAB004
- CBLGEN01
- CBLGEN02
- CBLIDE02
- CBLIDE03
- CBLKOY00
- CBLKEY01
- CBLMAT01
- CBLMAT02
- CBLMDM00
 - CBLMDM01
 - CBLMOD01
 - CBLOMR01
 - CBLPAR01
- CBLRLC01
- CBLRLC02
- CBLRLCS2
- CBLSIE05
- CBLYAS02



Cable Adaptor, G306K/G308K Kadet Series RS485 Auxiliary Female (2 Wire) # CBLADK04









Connections				
CABLE	Nicola	CONNE	CTER PINOUT	
FROM PLC	Name	RJ45	DB9 FEMALE	
1	В	1	9	
2	Α	2	6	
3	-	3	-	
4	-	4	-	
5	-	5	-	
6	COMM	6	5	
7	В	7	9	
8	Α	8	6	


- CBLAB003
- CBLGEN03
- CBLIDE01
- CBLPAR02
- CBLPFM00

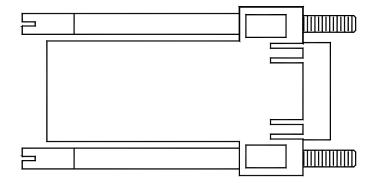
- CBLRLC00
- CBLRLC03
- CBLRLC04
- CBLRLC05
- CBLRLC06

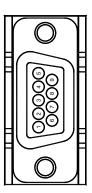
- CBLRLC07
- CBLSIE01
- CBLTEL00
- CBLTEL01

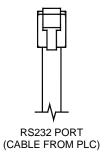


Cable Adaptor, G306K/G308K Kadet Series RS232 Male # CBLADK05









Connections			
CABLE	Mana	CONNE	CTER PINOUT
FROM PLC	Name	RJ12	DB9 MALE
1	CTS	1	8
2	Tx	2	2
3	COMM	3, 4	5
4	COMM	3, 4	5
5	Rx	5	3
6	RTS	6	7

- CBLAB001
- CBLAB002
- CBLAB004
- CBLGEN01
- ODLOCINO
- CBLGEN02
- CBLIDE02
- CBLIDE03


- CBLKOY00
- CBLKEY01
- CBLMAT01
- CBLMAT02
- CBLMDM00
- CBLMDM01
- CBLMIT03

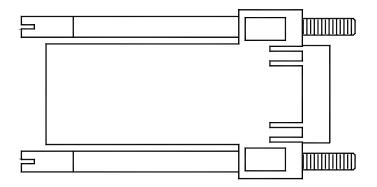
- CBLMOD01
- CBLOMR01
- CBLOMR02
- CBLPAR01
- CBLRLC01
- CBLRLC02
- CBLRLCS2

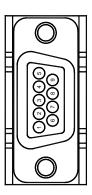
- CBLSIE02
- CBLSIE03
- CBLSIE04
- CBLSIE05
- CBLYAS01
- CBLYAS0

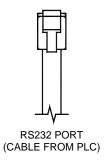


Cable Adaptor, G306K/G308K Kadet Series RS232 Auxiliary Male # CBLADK06









Connections			
CABLE	Name	CONNE	CTER PINOUT
FROM PLC	Ivaille	RJ12	DB9 MALE
1	•	1	-
2	Tx	2	1
3	COMM	3, 4	5
4	COMM	3, 4	5
5	Rx	5	6
6	-	6	-


- CBLAB001
- CBLAB004
- CBLGEN01
- CBLGEN02
- CBLIDE02
- CBLIDE03
- CBLKEY01


- CBLKOY00
- CBLMAT01
- CBLMAT02
- CBLMDM00
- CBLMDM01
- CBLMOD01
- CBLOMR01

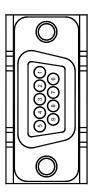
- CBLPAR01
- CBLRLC01
- CBLRLC02
- CBLRLCS2
- CBLSIE05
- CBLYAS02



Cable Adaptor, First Generation Kadet Series/G304K2 RS485 2-Wire Female # CBLADK07









Connections			
CABLE	Name	CONNE	CTER PINOUT
FROM PLC	ivame	RJ45	DB9 FEMALE
1	В	1	2
2	Α	2	1
3	-	3	-
4	-	4	-
5	-	5	-
6	COMM	6	5
7	В	7	2
8	Α	8	1

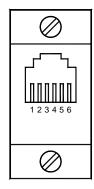
- CBLAB003
- CBLGEN03
- CBLIDE01
- CBLPAR02
- CBLPFM00

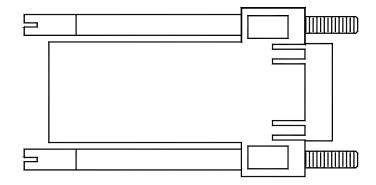
- CBLRLC00
- CBLRLC03
- CBLRLC04
- CBLRLC05
- CBLRLC06

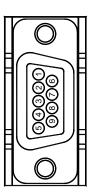
- CBLRLC07
- CBLSIE01
- CBLTEL00
- CBLTEL01

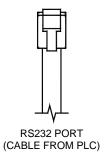


Cable Adaptor, G307K2 RS232 Auxiliary Male (COM3) # CBLADK08









Connections			
CABLE	Mana	CONNE	CTER PINOUT
FROM PLC	Name	RJ12	DB9 FEMALE
1	-	1	-
2	Tx	2	7
3	COMM	3, 4	5
4	COMM	3, 4	5
5	Rx	5	8
6	•	6	-


- CBLAB001
- CBLAB004
- CBLGEN01
- CBLGEN02
- CBLIDE02
- CBLIDE03
- CBLKEY01

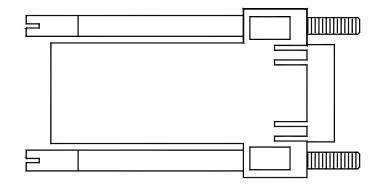
- CBLKOY00
- CBLMAT01
- CBLMAT02
- CBLMDM00
- CBLMDM01
- CBLMOD01
- CBLOMR01

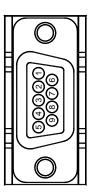
- CBLPAR01
- CBLRLC01
- CBLRLC02
- CBLRLCS2
- CBLSIE05
- CBLYAS02

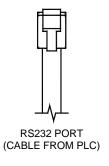


Cable Adaptor, G307K2 RS232 Female (COM1) # CBLADK09









Connections			
CABLE	Mana	CONNE	CTER PINOUT
FROM PLC	Name	RJ12	DB9 FEMALE
1	CTS	1	8
2	Tx	2	3
3	COMM	3, 4	5
4	COMM	3, 4	5
5	Rx	5	2
6	RTS	6	7

- CBLAB001
- CBLAB002
- CBLAB004
- CBLGEN01
- CBLGEN02
- CBLIDE02
- CBLIDE03


- CBLKOY00
- CBLKEY01
- CBLMAT01
- CBLMAT02
- CBLMAT02
 CBLMDM00
- CBLMDM01
- CBLMIT03

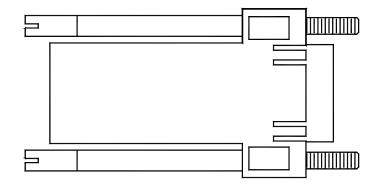
- CBLMOD01
- CBLOMR01
- CBLOMR02
- CBLPAR01
- CBLRLC01
- CBLRLC02
- CBLRLCS2

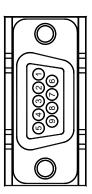
- CBLSIE02
- CBLSIE03
- CBLSIE04
- CBLSIE05
- CBLYAS01
- CBLYAS02

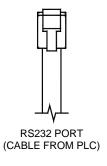


Cable Adaptor, G307K2 RS232 Female (COM2/Programming) # CBLADK10









Connections			
CABLE	Maria	CONNE	CTER PINOUT
FROM PLC	Name	RJ12	DB9 FEMALE
1	-	1	-
2	Rx	2	4
3	COMM	3, 4	5
4	COMM	3, 4	5
5	Tx	5	6
6	-	6	-

- CBLPROG0
- CBLAB001
- CBLAB004
- CBLGEN01
- CBLGEN02
- CBLIDE02

- CBLIDE03
- CBLKOY00
- CBLKEY01
- CBLMAT01
- CBLMAT02
- CBLMDM00

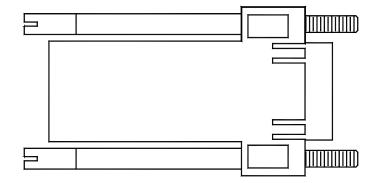
- CBLMDM01
- CBLMOD01
- CBLOMR01
- CBLPAR01
- CBLRLC01
- CBLRLC02

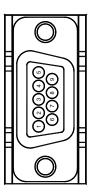
- CBLRLCS2
- CBLSIE05
- CBLYAS02

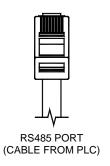


Cable Adaptor, G307K2 RS485 4-Wire ONLY Male (COM1) # CBLADK11










Connections			
FROM	Name	CONNECTER PINOUT	
RLC UNIT	ivallie	RJ45	DB9 MALE
1	TxB	1	4
2	TxA	2	3
3	RxA	3	1
4	RxB	4	2
5	-	5	-
6	COMM	6	5
7	-	7	-
8	1	8	-

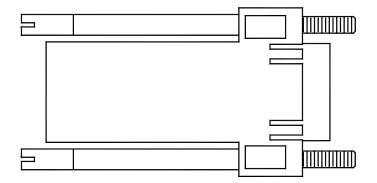
- CBLGEF01
- CBLGEN03
- CBLMIT01
- CBLMIT02

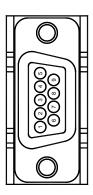
- CBLOMR03
- CBLSIE06
- CBLSIE07
- CBLSIE08

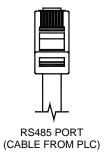


Cable Adaptor, G307K2 RS485 Auxiliary Male (COM3) # CBLADK12









Connections			
FROM	N1	CONNECTER PINOUT	
RLC UNIT	Name	RJ45	DB9 MALE
1	В	1, 7	9
2	Α	2, 8	6
3	-	3	-
4	-	4	-
5	1	5	-
6	COMM	6	5
7	В	1, 7	9
8	Α	2, 8	6

- CBLAB003
- CBLGEN03
- CBLIDE01
- CBLPAR02
- CBLPFM00

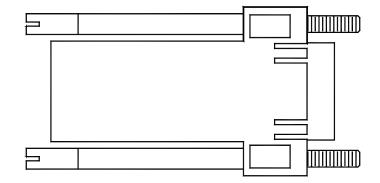
- CBLRLC00
- CBLRLC03
- CBLRLC04
- CBLRLC05
- CBLRLC06

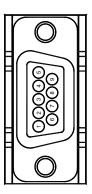
- CBLRLC07
- CBLSIE01
- CBLTEL00
- CBLTEL01



Cable Adaptor, G307K2 RS485 2-Wire Male (COM1) # CBLADK13









Connections					
Connections					
FROM RLC UNIT	Name	CONNECTER PINOUT			
		RJ45	DB9 MALE		
1	В	1, 7	2		
2	Α	2, 8	1		
3	-	3	-		
4	-	4	-		
5	-	5	-		
6	COMM	6	5		
7	В	1, 7	2		
8	Α	2, 8	1		

- CBLAB003
- CBLGEN03
- CBLIDE01
- CBLPAR02
- CBLPFM00

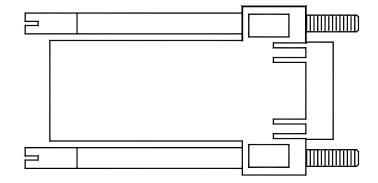
- CBLRLC00
- CBLRLC03
- CBLRLC04
- CBLRLC05
- CBLRLC06

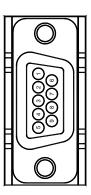
- CBLRLC07
- CBLSIE01
- CBLTEL00
- CBLTEL01



Cable Adaptor, G304K2 RS485 Auxiliary Female (COM3) # CBLADK14









Connections				
CABLE FROM PLC	Name	CONNECTER PINOUT		
		RJ45	DB9 FEMALE	
1	В	1	8	
2	Α	2	7	
3	-	3	-	
4	•	4	-	
5	-	5	-	
6	COMM	6	5	
7	В	7	8	
8	Α	8	7	

- CBLAB003
- CBLGEN03
- CBLIDE01
- CBLPAR02
- CBLPFM00

- CBLRLC00
- CBLRLC03
- CBLRLC04
- CBLRLC05
- CBLRLC06

- CBLRLC07
- CBLSIE01
- CBLTEL00
- CBLTEL01